
Object Oriented Analysis and Design

Nirman Kaur

This reference book can be useful for BBA, MBA, B.Com, BMS, M.Com, BCA, MCA and many more courses for Various Universities



Published by:



(Publishers of Educational Books)

Sales Office: 1507, 1st Floor, Nai Sarak, Delhi-110 006 E-mail: info@neerajbooks.com Website: www.neerajbooks.com

© Reserved with the Publishers only.

Typesetting by: Competent Computers

Terms & Conditions for Buying E-Book


- The User must Read & Accept the Terms and Conditions (T&C) carefully before clicking on the accept option for Buying the Online Soft Copy of E-books. Under this Particular Facility you may buy only the Online Soft Copy of E-books, no Hard Copy or Printed Copy shall be provided under this facility.
- These E-Books are valid for 365 days online reading only (From the Date of Purchase) and no kind of Downloading, Printing, Copying, etc. are allowed in this facility as these products are just for Online Reading in your Mobile / Tablet / Computers.
- All the online soft copy E-books given in this website shall contain a diffused watermark on nearly every page to protect the material from being pirated / copy / misused, etc.
- This is a Chargeable Facility / Provision to Buy the Online Soft Copy of E-books available online through our Website Which a
 Subscriber / Buyer may Read Online on his or her Mobile / Tablet / Computer. The E-books content and their answer given in
 these Soft Copy provides you just the approximate pattern of the actual Answer. However, the actual Content / Study
 Material / Assignments / Question Papers might somewhat vary in its contents, distribution of marks and their level of
 difficulty.
- These E-Books are prepared by the author for the help, guidance and reference of the student to get an idea of how he/she can study easily in a short time duration. Content matter & Sample answers given in this E-Book may be Seen as the Guide/Reference Material only. Neither the publisher nor the author or seller will be responsible for any damage or loss due to any mistake, error or discrepancy as we do not claim the Accuracy of these solution / Answers. Any Omission or Error is highly regretted though every care has been taken while preparing these E-Books. Any mistake, error or discrepancy noted may be brought to the publishers notice which shall be taken care of in the next edition. Please consult your Teacher/Tutor or refer to the prescribed & recommended study material of the university / board / institute / Govt. of India Publication or notification if you have any doubts or confusions before you appear in the exam or Prepare your Assignments before submitting to the University/Board/Institute.
- Publisher / Study Badshah / shall remain the custodian of the Contents right / Copy Right of the Content of these reference E-books given / being offered at the website www.studybadshah.com.
- The User agrees Not to reproduce, duplicate, copy, sell, resell or exploit for any commercial purposes, any portion of these Services / Facilities, use of the Service / Facility, or access to the Service / Facility.
- The Price of these E-books may be Revised / Changed without any Prior Notice.
- The time duration of providing this online reading facility of 365 days may be alter or change by studybadshah.com without any Prior Notice.
- The Right to accept the order or reject the order of any E-books made by any customer is reserved with www.studybadshah.comonly.
- All material prewritten or custom written is intended for the sole purpose of research and exemplary purposes only. We encourage you to use our material as a research and study aid only. Plagiarism is a crime, and we condone such behaviour. Please use our material responsibly.
- In any Dispute What so ever Maximum Anyone can Claim is the Cost of a particular E-book which he had paid to Study Badshah company / website.
- If In case any Reader/Student has paid for any E-Book and is unable to Access the same at our Website for Online Reading Due to any Technical Error/ Web Admin Issue / Server Blockage at our Website www.studybadshah.com then He will be send a New Link for that Particular E-Book to Access the same and if Still the Issue is Not Resolved Because of Technical Error/ Web Admin Issue / Server Blockage at our website then His Amount for that Particular Purchase will be refunded by our website via PayTM.
- All the Terms, Matters & Disputes are Subjected to "Delhi" Jurisdiction Only.

CONTENTS

S.I	S.No. Page	
1.	Introduction to Object-Oriented Modeling 1	
2.	Object-Oriented Analysis	
3.	Using UML	
4.	System design	
5.	Object design	
6.	Advance object design	
7.	Object Modeling 61	
8.	Dynamics Modeling	
9.	Functional Modeling 80	
10.	Implementation Strategies	
11.	Object Mapping with Database	
12.	Case Study: Inventory Control System	

Sample Preview of The Chapter

Published by:



www.neerajbooks.com

OBJECT-ORIENTED ANALYSIS AND DESIGN

OBJECT-ORIENTED MODELING AND UML

Introduction to Object-Oriented Modeling



INTRODUCTION

Object-Oriented Modeling (OOM) is an advance and fast growing area that provides a structured way of thinking about problems using models. Object- oriented models are useful for understanding problems, communicating with experts, preparing documentations and designing programs. The graphical notations are used to express object-oriented models. The object modeling technique covers object-oriented analysis and design and provides an object-oriented software development methodology. This technique is used to design a solution to the problem, and then implement the solution in a programming language. Objects, classes, links, association, generalisation, and inheritance are the fundamental concepts of object-oriented modeling technique.

CHAPTER AT A GLANCE

OBJECT-ORIENTED MODELING

The object-oriented modeling is one of the suitable techniques for handling a complex system. Using OOM, first an analysis model is built to take out the essential aspects of the application domain without regard to its implementation. This model contains objects related to the application domain and includes a description of the properties of the object. After which design decisions are made and details are added to the model and finally, the design model is implemented in a programming language. The modeling technique passes through the following process:

- System Analysis
- System Design
- Object Design
- Final Implementation

2 / NEERAJ: OBJECT-ORIENTED ANALYSIS AND DESIGN

System Analysis: It is an initial stage where the problem is analysed and a model is built by the analysts.

System Design: At this stage, on the basis of system analysis model, the whole system is divided into subsystems to design system architecture.

Object Design: This is the stage where the design model is developed. The object design decides the data structure and algorithms to be implemented.

Final Implementation: At this stage, the final implementation of object design takes place in a programming language.

The object modeling technique combines three kinds of models:

- Object model
- Dynamic model
- Functional model

Object Model: The object model describes the objects in a system and their identity, their relationship and their operations. It provides a framework into which the dynamic and functional models can be placed. This model is represented graphically with object diagrams.

Dynamic Model: The dynamic model used to express the system behaviour with time and the sequence of operations. This model is represented graphically with state diagrams.

Functional Model: This model describes the aspects of data transformation in the system. It is represented with data flow diagrams.

BASIC PHILOSOPHY OF OBJECT-ORIENTATION

Following are the fundamental concepts that supported in object-oriented systems:

(i) Abstraction: Abstraction facilitates to extract out essential information of an object. It defines the conceptual boundaries of an object. It focusing on what an object is and what can it does before deciding how it should be implemented. During analysis,

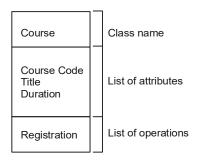
- abstraction deals with the concepts of application domain rather than making designs.
- (ii) Encapsulation: The term encapsulation referred to as data hiding where the implementation details of a class are kept hidden from the user. It has the ability to combine data structure and behaviour in a single entity.
- (iii) Polymorphism: Polymorphism means having multiple forms. Using polymorphism the same operation may behave differently on different classes.
- (iv) Inheritance: Inheritance is one of the popular concepts of object-oriented technique. A main class is broadly defined and then its subclasses are developed. Each subclass inherits all the properties of its main class i.e. super class.

CHARACTERISITCS OF OBJECT- ORIENTED MODELING

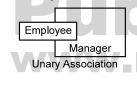
The purpose of object modeling is to describe objects and their characteristics. Following are the main characteristics of object-oriented modeling:

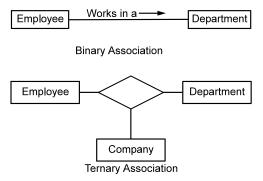
- (i) Class and Objects
- (ii) Links and Association
- (iii) Generalisation and Inheritance
- (i) Class and Objects: A class is a group of things having similar properties and characteristics. Classes and objects are the basic approach of data modeling. A class describes the attributes and operations of objects. Objects correspond to real world things and have state, behaviour and identity. State expresses the attribute types and values; behaviour express how an object acts and reacts and identity express a unique identity of objects. The structure and behaviour of similar objects are defined in their common class. When an object sends data to another object is known as

message passing. As shown in the following figure. Course is a class name, its list of attributes are Course Code, Title and Duration and the list of Operations of the course is Registration.



(ii) Links and Association: A link shows a physical connection between objects and association which is a group of links having common structure. In other words, we can say that links in an association connect objects from the same class. The Association may be unary, binary or ternary. The ternary association cannot be converted into binary association.



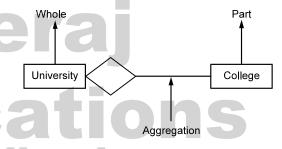


Multiplicity: Multiplicity specifies how many instances of one class may relate to a single instance of an associated class. It could be one or many but it would be indicated by below indicators:

INTRODUCTION TO OBJECTIVE-ORIENTED MODELING / 3

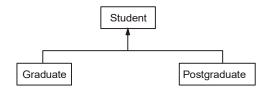
Indicator	Meaning
01	Zero or one
1	One only
0	Zero or more
1	One or more
N	Only n (where n>1)
0n	Zero to n(where n>1)
1n	One to n(wheren>1)

Aggregation: An aggregation is a special form of association between classes that represents the concept of "Whole-Part". The object from one class is composed of objects of the other component class. The composed class is called "whole" and the component class is called "parts". Aggregation is represented by placing a diamond next to the whole class. For example, College is a part of University.



(iii) Generalization and Inheritance

Generalization: Generalization is a concept to show similar objects. It is also called "a kind of relationship". In generalisation one class is super class and the other is subclass. The subclass is a specific case of super class. The generalisation graphically represented by a triangle which is connecting to super class to its subclass. The super class is connected by a line to the top of the triangle. The subclasses are connected by horizontal line. For example, a student could be a graduate or postgraduate.

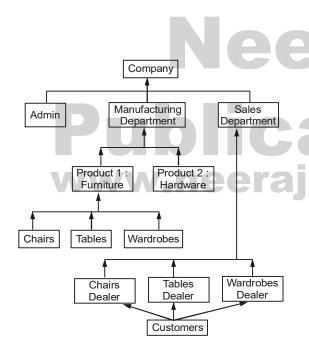


4 / NEERAJ: OBJECT-ORIENTED ANALYSIS AND DESIGN

Inheritance: Inheritance is one of the fundamental concepts of Object-Oriented Modeling. It helps to reuse the data and behaviour of existing class to other classes. When creating a class, instead of writing new data members, the new class could inherit the members of existing class. During Inheritance, we may also use the name of super class with subclass. This feature is known as overriding.

When one subclass inherits from only one super class, it is known as single inheritance. Whereas, when one subclass is inherited from more than one super class, is known as Multiple Inheritance.

An Object Model: The main function of an object model is to establish relationship among different classes.



It is an object model of a company having three departments: Admin, Manufacturing department and Sales department. The Manufacturing unit produces two products, namely Furniture and Hardware. In furniture it produces chairs, tables and wardrobes.

The Sales department deals with dealers. Dealers used to get order from customers and place the order to sales department. The sales department further places the order to manufacturing department to produce the items.

Benefits of Object-oriented Modeling

OOM has several benefits. Few of them are enlisted below:

- 1. It is a very vast and fast development.
- 2. The Inheritance property of OOM makes the framework and designs reusable.
- 3. Using OOM technique, the quality of software development may be increased.
- 4. OOM also helps to reduce the development risks.

INRODUCTION TO OBJECT-ORIENTED ANALYSIS AND DESIGN: TOOLS

One of the most accepted language for Object-Oriented Analysis and Design is UML (Unified Modeling Language). The basic use of UML is for visualizing, specifying and final documentation. UML emphasizes the concepts of BOOCH, Object Modeling Technique and Object-Oriented Software Engineering. Most of the modern applications are based on object-oriented principles as classes, methods and inheritance. The CASE tools offer various benefits for the development of such applications. The CASE tools provide support for object-oriented modeling notations and methodologies. Following is a list of a few of the UML modeling tools that may keep on changing:

Action Semantics: This is used to define the action semantics for UML.

Argo UML: It is a design environment that provides support of object-oriented analysis.

ARTISAN Software: It provides various UML-based CASE tools.

Bridge Point: It provides feature of UML modeling tool.

Magic Draw UML: It supports UML diagrams to convert into Magic draw-activity, class,